## **Bracebridge Examiner**



## **Summary Report**

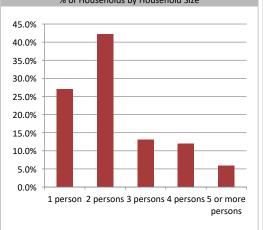
April 12, 2022

ividiket illioillidtioli				
Average Household Spending / Yr				
Mortgage payments	\$	5,489		
Cell Phone, Pager & Services	\$	1,099		
Internet Access Services	\$	504		
Home Renovations	\$	1,537		
Retirement & pension fund payments	\$	1,504		
Lotteries	\$	752		
Health Insurance	\$	476		
Household appliances	\$	739		
Furnishings	\$	1,739		
Computer hardware	\$	185		
Auto/Truck Purchase	\$	5,986		
Auto/Truck Rental or Lease	\$	219		
Air Travel	\$	216		

Age of Home Owners			
15 to 24 years	150	1.6%	
25 to 34 years	984	10.4%	
35 to 44 years	1,120	11.8%	
45 to 54 years	1,515	16.0%	
55 to 64 years	2,139	22.6%	
65 to 74 years	1,992	21.0%	
75 years or over	1,582	16.7%	

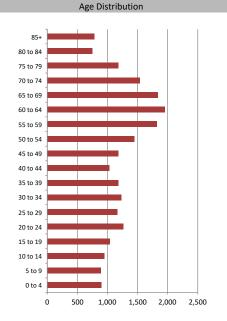
Household Income

Population & Household Summary			
Total Population	22,189		
Population Growth 2016-2021	8.2%		
Population Growth 2021-2026	4.9%		
Total Households	9,483		
Household Growth 2016-2021	8.5%		
Household Growth 2021-2026	4.8%		
% of Households with Children	34.1%		
% of Households - Married w/ Kids	24.9%		
% of Households - Single Parent	9.2%		
% of Households by Household Size			



**Visible Minorities & Language** 



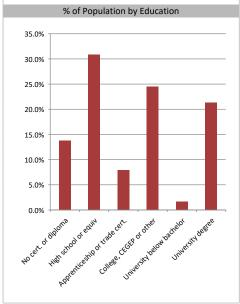


Average Househ Median Househ		\$113,388 \$88,123			
Households by Income					
\$ 200K and over					
\$ 150K - \$200K					
\$ 125K - \$ 150K					
\$ 100K - \$ 125K					
\$ 80K - \$100K					
\$ 60K - \$80K					
\$ 40K - \$60K		ı			
\$ 20K - \$40K					
Under \$20K					
-	, ,00 ,00	7:200 5:000			



	•	
No cert. or diploma	2,630	13.8%
High school or equiv	5,891	30.9%
Apprenticeship or trade cert.	1,507	7.9%
College, CEGEP or other	4,674	24.5%
University below bachelor	305	1.6%
University degree	4,071	21.3%

Educational Attainment (15 Yrs +)



Powered by Sitewise Pro Data Source: Environics Analytics

## **Bracebridge Examiner**



## **Distribution Map**

