

Barry's Bay, The Valley Gazette

Summary Report

May 5, 2015

Market Information			
Average Household Spending	g / Yr		
Mortgage payments	\$	3,054	
Cell Phone and Internet	\$	748	
Home Renovations	\$	2,418	
Retirement & pension fund payments	\$	2,371	
Lotteries	\$	152	
Health Insurance	\$	759	
Household appliances	\$	414	
Furnishings	\$	15	
Computer hardware	\$	272	
Auto/Truck Purchase	\$	4,358	
Auto/Truck Rental or Lease	\$	524	
Air Travel	\$	301	
Age of Home Owners			

3.1%

5.9%

11.6%

15.5%

26.5%

19.6%

17.8%

155

302

404

689

510

463

15 to 24 years

25 to 34 years

35 to 44 years

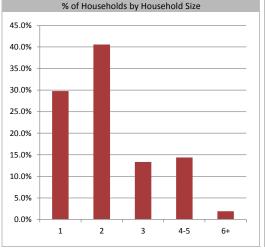
45 to 54 years

55 to 64 years

65 to 74 years

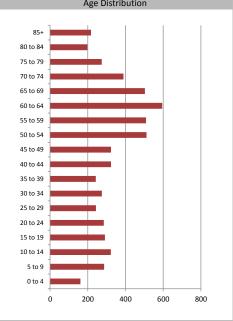
75 years or over

Population & Household Summary		
Total Population	5,950	
Population Growth 2009-2014	-4.2%	
Population Growth 2014-2019	-0.2%	
Total Households	2,603	
Household Growth 2009-2014	4.7%	
Household Growth 2014-2019	6.5%	
% of Households with Children	32.2%	
% of Households - Married w/ Kids	24.7%	
% of Households - Single Parent	7.6%	
% of Households by Household Size		



Visible Minorities & Language

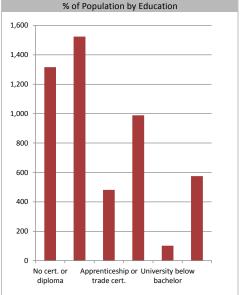




Household Income				
Median Household Income Average Household Income	\$64,658 \$50,856			
Households by Income				
\$ 250K and over				
\$ 200K - \$ 250K				
\$ 175K - \$ 200K				
\$ 150K - \$ 175K				
\$ 125K - \$ 150K				
\$ 100K - \$ 125K				
\$ 90K - \$100K				
\$ 80K - \$90K				
\$ 70K - \$80K				
\$ 60K - \$70K				
\$ 50K - \$60K				
\$ 40K - \$50K				
\$ 30K - \$40K				
\$ 20K - \$30K				
\$ 10K - \$20K				
Under \$10K				
100 - 200 - 250 - 2	350			

Population by Visible Minority Chinese 0.0% South Asian 0.2% Black 0.4% Filipino 0.0% 0.1% Latin American Southeast Asian 0.0% Arab 0.0% West Asian 0.0% Korean 0.1% 0.0% Japanese 0.0% Visible minority, n.i.e. Multiple visible minorities 0.0% **Population by Mother Tongue** Single Responses 97.8% English 82.3% French 1.3% Non-Official languages 14.2% 1.6% Multiple responses

Educational Attainment			
No cert. or diploma	1,316	26.4%	
High school or equiv	1,524	30.6%	
Apprenticeship or trade cert.	481	9.6%	
College, CEGEP or other	988	19.8%	
University below bachelor	102	2.0%	
University degree	575	11.5%	
% of Population by Education			

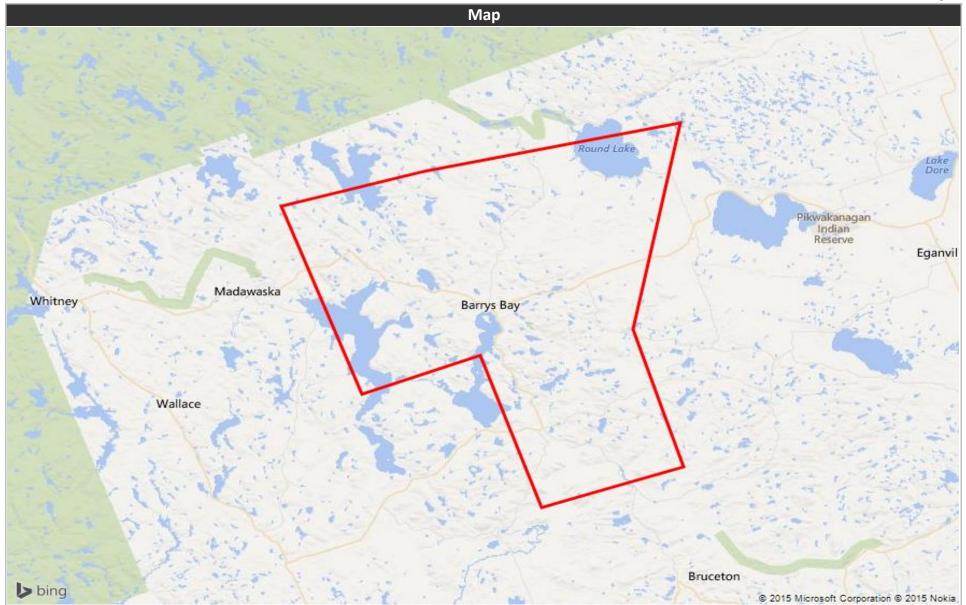


Powered by Sitewise Pro Data Source: 2014 Environics Analytics



Barry's Bay, The Valley Gazette

Distribution Map



©Copyright 2014 - Tetrad Powered by Sitewise Pro