

Blyth/Brussels Citizen

Summary Report

June 12, 2015

iviarket information								
Average Household Spending / Yr								
Mortgage payments	\$	5,922						
Cell Phone and Internet	\$	884						
Home Renovations	\$	1,595						
Retirement & pension fund payments	\$	3,559						
Lotteries	\$	144						
Health Insurance	\$	503						
Household appliances	\$	515						
Furnishings	\$	29						
Computer hardware	\$	251						
Auto/Truck Purchase	\$	4,343						
Auto/Truck Rental or Lease	\$	1,177						
Air Travel	\$	439						
Age of Home Owners								

3.1%

12.7%

18.7%

22.1%

18.5%

14.4%

10.5%

326

479

565

472

367

269

15 to 24 years

25 to 34 years

35 to 44 years

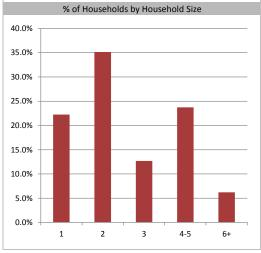
45 to 54 years

55 to 64 years

65 to 74 years

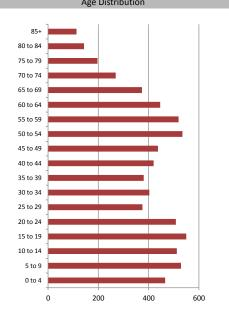
75 years or over

Population & Household Summary	
Total Population	7,176
Population Growth 2009-2014	-1.5%
Population Growth 2014-2019	-1.7%
Total Households	2,556
Household Growth 2009-2014	0.0%
Household Growth 2014-2019	-0.2%
% of Households with Children	45.9%
% of Households - Married w/ Kids	39.4%
% of Households - Single Parent	6.5%
0/ of Households by Household Size	



Visible Minorities & Language





Educational Attainment

1,535

27.8%

No cert. or diploma

No cert. or

diploma

Household Income						
Median Household Income Average Household Income	\$85,883 \$69,378					
Households by Income						
\$ 250K and over \$ 200K - \$ 250K \$ 175K - \$ 200K \$ 150K - \$ 175K \$ 125K - \$ 150K \$ 100K - \$ 125K \$ 90K - \$ 100K						
\$ 80K - \$90K \$ 70K - \$80K \$ 60K - \$70K \$ 50K - \$60K \$ 40K - \$50K \$ 30K - \$40K \$ 20K - \$30K \$ 10K - \$20K Under \$10K	300					
1 1 2 2 2	8					

Population by Visible Minority Chinese 0.1% South Asian 0.0% Black 0.1% Filipino 0.0% 0.3% Latin American Southeast Asian 0.0% Arab 0.0% West Asian 0.0% Korean 0.0% Japanese 0.0% 0.0% Visible minority, n.i.e. Multiple visible minorities 0.0% **Population by Mother Tongue** Single Responses 100.9% English 91.8% French 0.4% Non-Official languages 8.6% 0.5% Multiple responses

High school or equiv						1,766	5	32.09	6			
Apprenticeship or trade cert.						598	3	10.89	6			
College, CEGEP or other						1,080)	19.69	6			
University below bachelor					119	9	2.29	6				
University degree					421	L	7.69	6				
-												
% of Population by Education												
2,000 ¬											_	
_,												
1,800 -			_								_	
1,600 -											_	
4 400												
1,400 -												
1,200 -											_	
_,												
1,000 -						_					_	
800 -						-					_	
500												
600 -												
400 -												
400												
200 -				_		_					_	

Apprenticeship or University below

bachelor

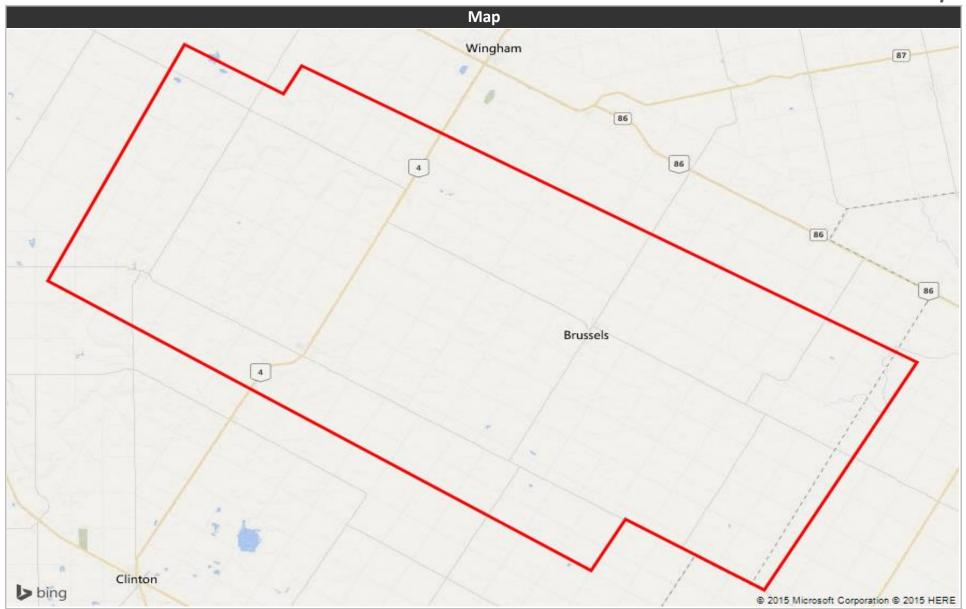
trade cert.

Powered by Sitewise Pro Data Source: 2014 Environics Analytics



Blyth/Brussels Citizen

Distribution Map



©Copyright 2014 - Tetrad Powered by Sitewise Pro