Brantford Expositor, Your TMC Newspaper



Summary Report

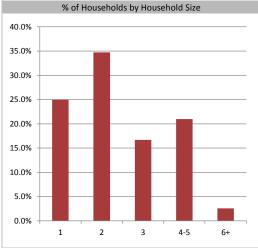
November 19, 2014

Market Information				
Average Household Spending / Yr				
Mortgage payments	\$	6,507		
Cell Phone and Internet	\$	887		
Home Renovations	\$	2,454		
Retirement & pension fund payments	\$	3,165		
Lotteries	\$	174		
Health Insurance	\$	486		
Household appliances	\$	445		
Furnishings	\$	37		
Computer hardware	\$	334		
Auto/Truck Purchase	\$	3,296		
Auto/Truck Rental or Lease	\$	871		
Air Travel	\$	504		
Age of Home Owners				

Age of Home Owners				
15 to 24 years	1,797	3.4%		
25 to 34 years	7,428	13.9%		
35 to 44 years	9,316	17.4%		
45 to 54 years	10,957	20.4%		
55 to 64 years	10,948	20.4%		
65 to 74 years	7,171	13.4%		
75 years or over	5,985	11.2%		

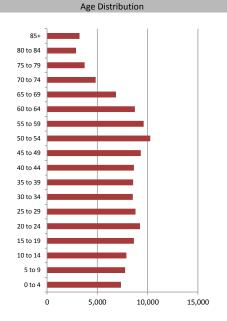
Household Income

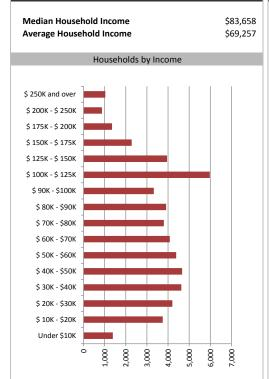
Population & Household Summary			
Total Population	134,847		
Population Growth 2009-2014	2.7%		
Population Growth 2014-2019	3.9%		
Total Households	53,602		
Household Growth 2009-2014	5.4%		
Household Growth 2014-2019	7.4%		
% of Households with Children	44.6%		
% of Households - Married w/ Kids	31.7%		
% of Households - Single Parent	12.9%		
0/ of Households by Household Size			

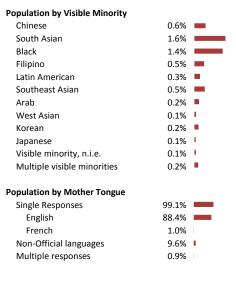


Visible Minorities & Language









Apprenticeship College, CEGEP of University below University degree	or other v bachelor	9,754 25,243 3,382 14,905	8.9% 23.0% 3.1% 13.6%
%	of Population by Edu	cation	
35,000			
30,000			
25,000			_
20,000 -			
15,000			

Apprenticeship or University below

bachelor

trade cert.

Educational Attainment

25,089

31,282

22.9%

28.5%

No cert. or diploma

High school or equiv

10 000

5,000

No cert. or

diploma

Powered by Sitewise Pro Data Source: 2014 Environics Analytics

Brantford Expositor, Your TMC Newspaper



Distribution Map

