

25 to 34 years

35 to 44 years

45 to 54 years

55 to 64 years

65 to 74 years

75 years or over

Carleton Place/Almonte Canadian Gazette

Summary Report

October 2, 2014

	Market Information				
	Average Household Spending	g / Yr			
	Mortgage payments	\$	7,302		
	Cell Phone and Internet	\$	1,005		
	Home Renovations	\$	3,284		
	Retirement & pension fund payments	\$	4,109		
	Lotteries	\$	213		
	Health Insurance	\$	755		
	Household appliances	\$	591		
	Furnishings	\$	51		
	Computer hardware	\$	393		
	Auto/Truck Purchase	\$	4,862		
	Auto/Truck Rental or Lease	\$	968		
	Air Travel	\$	584		
Age of Home Owners					
	15 to 24 years 2	63	2.1%		

10.0%

14.6%

23.8%

23.3%

15.5%

10.7%

1,249

1,824

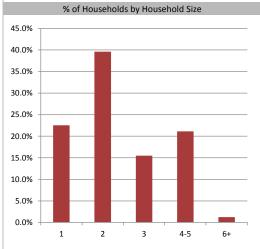
2,979

2,923

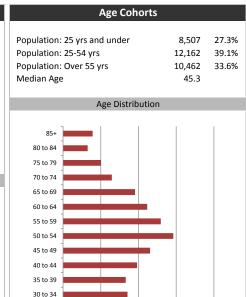
1,941

1,341

Population & Household Summary			
Total Population	31,131		
Population Growth 2009-2014	2.2%		
Population Growth 2014-2019	1.8%		
Total Households	12,520		
Household Growth 2009-2014	8.0%		
Household Growth 2014-2019	6.4%		
% of Households with Children	41.4%		
% of Households - Married w/ Kids	31.5%		
% of Households - Single Parent	9.9%		
% of Households by Household Size			



Visible Minorities & Language



25 to 29

10 to 14 5 to 9

0 to 4

No cert. or diploma

1,000

2,000

Educational Attainment

3,000

4,000

4,293 16.7%

Household Income						
Median Household Income Average Household Income	\$100,589 \$78,791					
Households by Income						
\$ 250K and over						
\$ 200K - \$ 250K						
\$ 175K - \$ 200K						
\$ 150K - \$ 175K						
\$ 125K - \$ 150K						
\$ 100K - \$ 125K						
\$ 90K - \$100K						
\$ 80K - \$90K						
\$ 70K - \$80K						
\$ 60K - \$70K						
\$ 50K - \$60K						
\$ 40K - \$50K						
\$ 30K - \$40K						
\$ 20K - \$30K						
\$ 10K - \$20K						
Under \$10K						
200 - 200 - 400 - 6	1,400 - 1,600 - 1,800 -					
ਜੇ ,	ਜੋ ਜੋ ਜੇ					

Population by Visible Minority						
Chinese	0.3%					
South Asian	0.3%					
Black	0.3%					
Filipino	0.1%					
Latin American	0.2%					
Southeast Asian	0.2%					
Arab	0.2%					
West Asian	0.0%	1				
Korean	0.0%	I				
Japanese	0.0%					
Visible minority, n.i.e.	0.0%	1				
Multiple visible minorities	0.1%	•				
Population by Mother Tongue						
Single Responses	99.3%					
English	91.7%					
French	4.2%	1				
Non-Official languages	3.5%	1				
Multiple responses	0.9%					

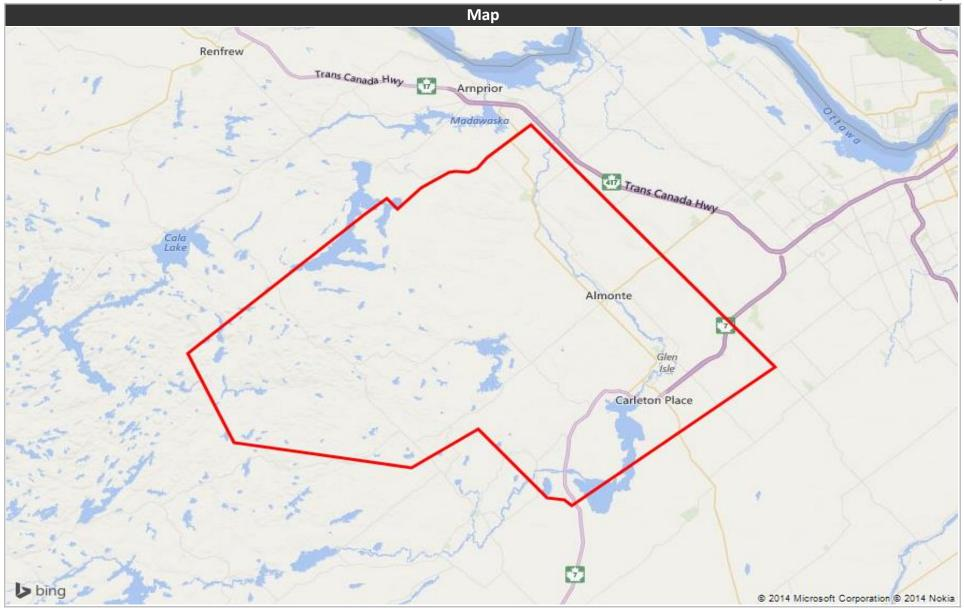
High school or ed	7,284	28.4%					
Apprenticeship of	2,089	8.1%					
College, CEGEP o	6,128	23.9%					
University below	745	2.9%					
University degre	5,134	20.0%					
% of Population by Education							
8,000			_				
7,000			_				
6,000			_				
5,000			F				
4,000							
3,000			-				
2,000			-				
1,000			-				
0			L,				
No cert. or diploma	Apprenticeship or Un trade cert.	iversity below bachelor					

Powered by Sitewise Pro Data Source: 2014 Environics Analytics



Carleton Place/Almonte Canadian Gazette

Distribution Map



©Copyright 2014 - Tetrad Powered by Sitewise Pro