

Guelph Tribune-TH

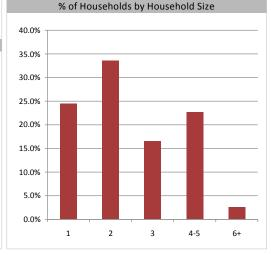
Summary Report

September 25, 2014

ividiket illioillidtioli		
Average Household Spending	g / Yr	
Mortgage payments	\$	8,208
Cell Phone and Internet	\$	1,042
Home Renovations	\$	3,237
Retirement & pension fund payments	\$	3,668
Lotteries	\$	163
Health Insurance	\$	625
Household appliances	\$	504
Furnishings	\$	42
Computer hardware	\$	372
Auto/Truck Purchase	\$	3,889
Auto/Truck Rental or Lease	\$	1,056
Air Travel	\$	679

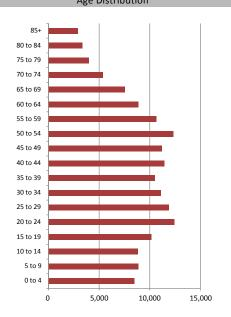
Age of Home Owners			
15 to 24 years	2,626	4.2%	
25 to 34 years	10,353	16.5%	
35 to 44 years	11,247	17.9%	
45 to 54 years	13,275	21.2%	
55 to 64 years	11,466	18.3%	
65 to 74 years	7,567	12.1%	
75 years or over	6,232	9.9%	

Population & Household Summary			
Total Population	158,444		
Population Growth 2009-2014	5.1%		
Population Growth 2014-2019	5.8%		
Total Households	62,767		
Household Growth 2009-2014	7.8%		
Household Growth 2014-2019	10.5%		
% of Households with Children	43.1%		
% of Households - Married w/ Kids	32.9%		
% of Households - Single Parent	10.2%		



Visible Minorities & Language





Median House Average House		\$99,795 \$81,078
	Households by Income	
	measure as a measure	
\$ 250K and over	<u> </u>	
\$ 200K - \$ 250K		
\$ 175K - \$ 200K	-	
\$ 150K - \$ 175K	-	
\$ 125K - \$ 150K	-	
\$ 100K - \$ 125K		
\$ 90K - \$100K		
\$ 80K - \$90K		
\$ 70K - \$80K		
\$ 60K - \$70K		
\$ 50K - \$60K		
\$ 40K - \$50K		
\$ 30K - \$40K		

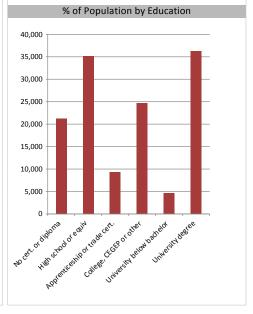
Household Income



Population by Visible Minority		
Chinese	2.3%	
South Asian		
	3.1%	
Black	1.1%	
Filipino	1.3%	
Latin American	0.8%	
Southeast Asian	1.5%	
Arab	0.4%	
West Asian	0.8%	
Korean	0.1%	1
Japanese	0.1%	1
Visible minority, n.i.e.	0.1%	1
Multiple visible minorities	0.5%	
Population by Mother Tongue		
Single Responses	98.7%	
English	80.5%	
French	1.3%	1
Non-Official languages	16.9%	
Multiple responses	1.3%	1

No cert. or diploma	21,178	16.1%
High school or equiv	35,086	26.7%
Apprenticeship or trade cert.	9,313	7.1%
College, CEGEP or other	24,712	18.8%
University below bachelor	4,590	3.5%
University degree	36,296	27.7%

Educational Attainment



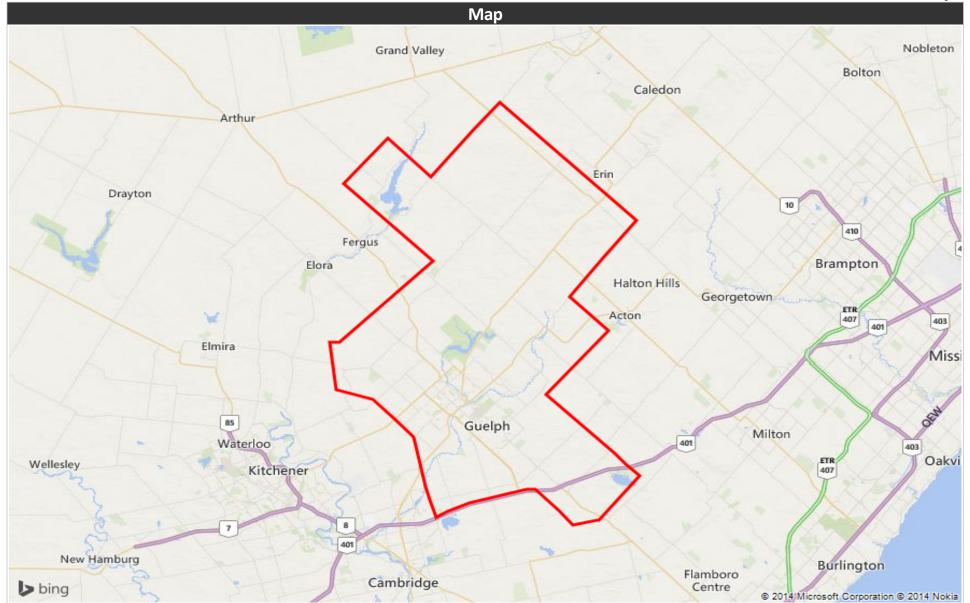
\$ 20K - \$30K

\$ 10K - \$20K Under \$10K



Guelph Tribune-TH

Distribution Map



©Copyright 2014 - Tetrad Powered by Sitewise Pro