ad⊗reach

Haliburton County Echo

Summary Report

June 10, 2015

Market In	formation
	TUTHIacium

Average Household Spending / Yr			
Mortgage payments	\$	3,883	
Cell Phone and Internet	\$	829	
Home Renovations	\$	2,388	
Retirement & pension fund payments	\$	2,558	
Lotteries	\$	170	
Health Insurance		751	
Household appliances		451	
Furnishings		19	
Computer hardware	\$	300	
Auto/Truck Purchase	\$	4,954	
Auto/Truck Rental or Lease	\$	678	
Air Travel	\$	382	
Age of Home Owners			
15 to 24 years 43	3	1.4%	
25 to 34 years 172	2	5.7%	
35 to 44 years 309	Э	10.3%	

503

773

697

511

16.7%

25.7%

23.2%

17.0%

45 to 54 years

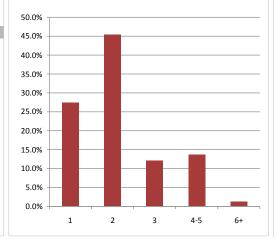
55 to 64 years

65 to 74 years

75 years or over

Population & Household Summary			
Total Population	7,073		
Population Growth 2009-2014	4.8%		
Population Growth 2014-2019	3.0%		
Total Households	3,008		
Household Growth 2009-2014	8.2%		
Household Growth 2014-2019	5.8%		
% of Households with Children	28.2%		
% of Households - Married w/ Kids	20.7%		
% of Households - Single Parent	7.5%		

% of Households by Household Size



Population: 25 yrs and under 1,465 20.7% Population: 25-54 yrs 2,156 30.5% Population: Over 55 yrs 3,453 48.8% Median Age 54.3 Age Distribution 85+ 80 to 84 75 to 79 70 to 74 65 to 69 60 to 64 55 to 59 50 to 54 45 to 49 40 to 44 35 to 39 30 to 34 25 to 29 20 to 24 15 to 19 10 to 14 5 to 9 0 to 4 200 400 600 800 0

Age Cohorts

Household Income

Median House Average House				\$72,854 \$56,482
	Househo	lds by In	come	
. 1		I	1	1
\$ 250K and over				
\$ 200K - \$ 250K				
\$ 175K - \$ 200K				
\$ 150K - \$ 175K				
\$ 125K - \$ 150K				
\$ 100K - \$ 125K				
\$ 90K - \$100K				
\$ 80K - \$90K				
\$ 70K - \$80K				
\$ 60K - \$70K				
\$ 50K - \$60K				
\$ 40K - \$50K				
\$ 30K - \$40K				
\$ 20K - \$30K				e
\$ 10K - \$20K				
Under \$10K		•		
c	100	200	300	400

Visible Minorities & Language

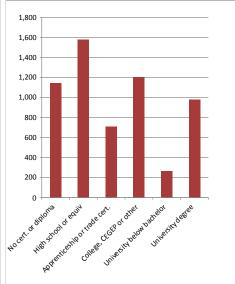
Population by Visible Minority		
Chinese	0.2%	
South Asian	0.4%	
Black	0.2%	
Filipino	0.3%	
Latin American	0.0%	
Southeast Asian	0.0%	
Arab	0.0%	
West Asian	0.0%	
Korean	0.0%	
Japanese	0.0%	
Visible minority, n.i.e.	0.0%	1
Multiple visible minorities	0.0%	1
Population by Mother Tongue		

Single Response	es	105.6%		
English		99.9%		
French		1.0%	I.	
Non-Official lar	iguages	4.7%	1	
Multiple respon	ises	0.4%	I.	

Educational Attainment

No cert. or diploma	1,145	19.5%
High school or equiv	1,577	26.8%
Apprenticeship or trade cert.	708	12.1%
College, CEGEP or other	1,204	20.5%
University below bachelor	264	4.5%
University degree	977	16.6%

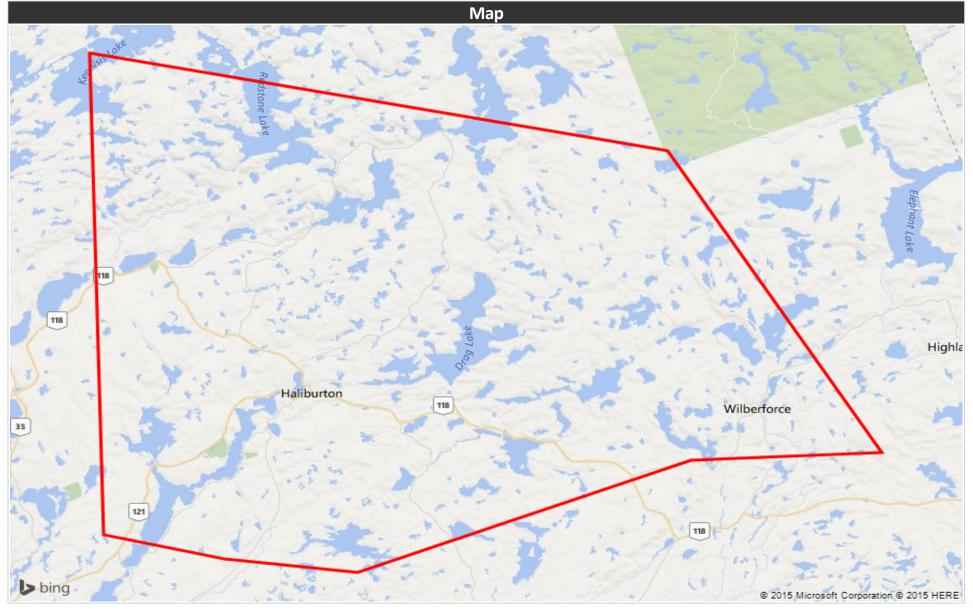
% of Population by Education



adøreach

Haliburton County Echo

Distribution Map



©Copyright 2014 - Tetrad

Powered by Sitewise Pro