

15 to 24 years

25 to 34 years

35 to 44 years

45 to 54 years

55 to 64 years

65 to 74 years

75 years or over

Hamilton/Burlington Bay Observer

Summary Report

October 3, 2014

iviarket information			
Average Household Spending / Yr			
Mortgage payments	\$	8,407	
Cell Phone and Internet	\$	1,168	
Home Renovations	\$	4,770	
Retirement & pension fund payments	\$	4,058	
Lotteries	\$	157	
Health Insurance	\$	744	
Household appliances	\$	542	
Furnishings	\$	63	
Computer hardware	\$	412	
Auto/Truck Purchase	\$	3,902	
Auto/Truck Rental or Lease	\$	1,233	
Air Travel	\$	917	
Age of Home Owners			

1,543

5,508

6,898

9,746

9,182

6,851

6,566

3.3%

11.9%

14.9%

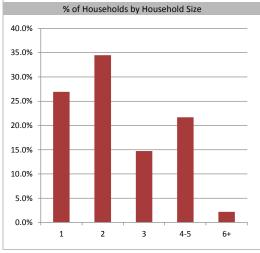
21.1%

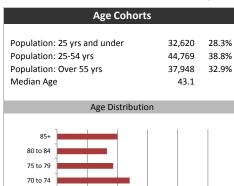
19.8%

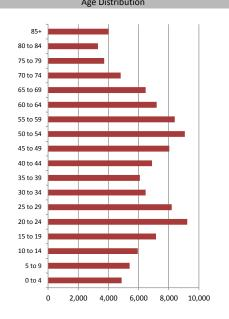
14.8%

14.2%

Population & Household Summary	
Total Population	115,337
Population Growth 2009-2014	4.8%
Population Growth 2014-2019	8.3%
Total Households	46,293
Household Growth 2009-2014	8.1%
Household Growth 2014-2019	12.9%
% of Households with Children	39.4%
% of Households - Married w/ Kids	30.2%
% of Households - Single Parent	9.2%
0/ of Households by Household Cize	







Educational Attainment

12,074

22,876

5,726

12.6%

23.9%


6.0%

No cert. or diploma

High school or equiv

Apprenticeship or trade cert.

Household Income					
Median Household Income Average Household Income	\$117,766 \$85,160				
Households by Income					
\$ 250K and over \$ 200K - \$ 250K \$ 175K - \$ 200K \$ 150K - \$ 175K \$ 125K - \$ 150K \$ 100K - \$ 125K \$ 90K - \$100K \$ 80K - \$90K \$ 70K - \$80K					
\$ 60K - \$70K \$ 50K - \$60K \$ 40K - \$50K \$ 30K - \$40K \$ 20K - \$30K \$ 10K - \$20K Under \$10K	6,000				



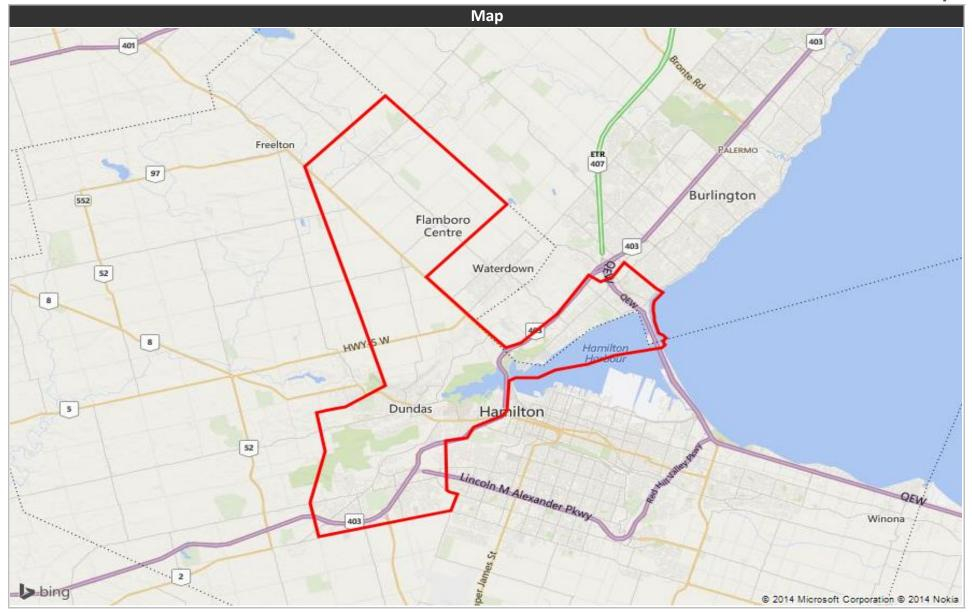
College, CEGEP or other	18,699	19.5%	
University below bachelor	4,591	4.8%	
University degree	31,885	33.3%	
% of Population b	y Education		
35,000			
30,000		F	
25,000		- 1	
20,000	.		
15,000	Н	\vdash	
10,000	Н	\vdash	
5,000	Н		
0			
No cert. or Apprenticeship or University below diploma trade cert. bachelor			
dipionia trade cert.	bacileioi		

Powered by Sitewise Pro Data Source: 2014 Environics Analytics



Hamilton/Burlington Bay Observer

Distribution Map



©Copyright 2014 - Tetrad Powered by Sitewise Pro