

## **Kincardine Independent**

## Summary Report

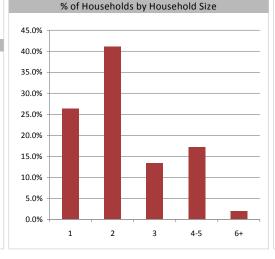
June 12, 2015

iviarket information				
Average Household Spending / Yr				
Mortgage payments	\$	7,390		
Cell Phone and Internet	\$	1,041		
Home Renovations	\$	2,579		
Retirement & pension fund payments	\$	4,442		
Lotteries	\$	211		
Health Insurance	\$	631		
Household appliances	\$	607		
Furnishings	\$	54		
Computer hardware	\$	375		
Auto/Truck Purchase	\$	5,221		
Auto/Truck Rental or Lease	\$	1,119		
Air Travel	\$	602		
Ago of Homo Owners				

Age of Home Owners				
15 to 24 years	138	2.1%		
25 to 34 years	1,020	15.3%		
35 to 44 years	761	11.4%		
45 to 54 years	1,139	17.0%		
55 to 64 years	1,601	23.9%		
65 to 74 years	1,181	17.7%		
75 years or over	847	12.7%		

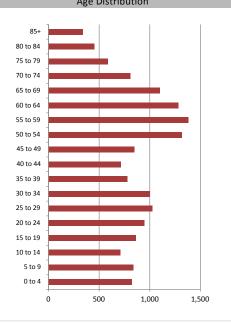
**Household Income** 

Population & Household Summary			
Total Population	15,676		
Population Growth 2009-2014	0.2%		
Population Growth 2014-2019	0.4%		
Total Households	6,689		
Household Growth 2009-2014	4.2%		
Household Growth 2014-2019	4.1%		
% of Households with Children	35.6%		
% of Households - Married w/ Kids	29.1%		
% of Households - Single Parent	6.5%		



Visible Minorities & Language





**Educational Attainment** 

1.911 14.5%

25.7%

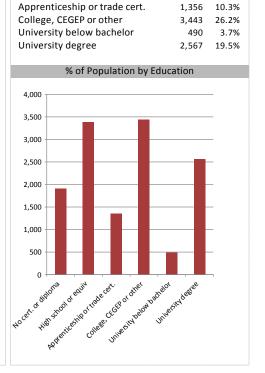
3,383

No cert. or diploma

High school or equiv

Median Household Income Average Household Income	\$106,860 \$90,879
Households by Income	
\$ 250K and over	
\$ 200K - \$ 250K	
\$ 175K - \$ 200K	
\$ 150K - \$ 175K	
\$ 125K - \$ 150K	
\$ 100K - \$ 125K	
\$ 90K - \$100K	
\$ 80K - \$90K	
\$ 70K - \$80K	
\$ 60K - \$70K	
\$ 50K - \$60K	
\$ 40K - \$50K	
\$ 30K - \$40K	
\$ 20K - \$30K	
\$ 10K - \$20K	
Under \$10K	
200 + 400 + 600	000

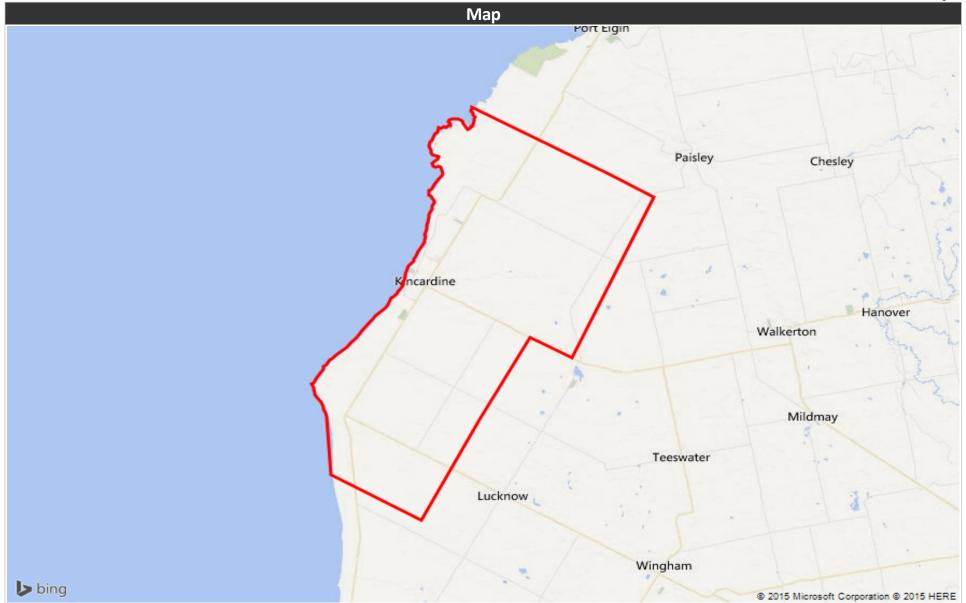
Population by Visible Minority		
Chinese	0.2%	
South Asian	1.0%	
Black	0.3%	
Filipino	0.4%	
Latin American	0.1%	
Southeast Asian	0.1%	1
Arab	0.1%	1
West Asian	0.1%	1
Korean	0.2%	
Japanese	0.2%	
Visible minority, n.i.e.	0.0%	1
Multiple visible minorities	0.0%	1
Population by Mother Tongue		
Single Responses	98.9%	
English	89.5%	
French		
	1.5%	
Non-Official languages	8.0%	-
Multiple responses	0.7%	T





## **Kincardine Independent**

## **Distribution Map**



©Copyright 2014 - Tetrad Powered by Sitewise Pro