

## **King Connection**

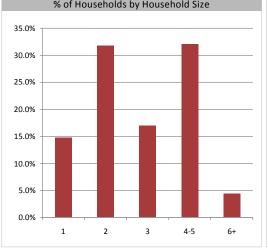
### Summary Report

January 5, 2015

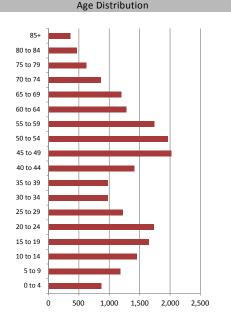
ivialket illiolillation		
Average Household Spending	g / Yr	
Mortgage payments	\$	13,201
Cell Phone and Internet	\$	1,456
Home Renovations	\$	8,014
Retirement & pension fund payments	\$	5,921
Lotteries	\$	190
Health Insurance	\$	932
Household appliances	\$	786
Furnishings	\$	94
Computer hardware	\$	596
Auto/Truck Purchase	\$	5,613
Auto/Truck Rental or Lease	\$	1,701
Air Travel	\$	1,313

Age of Home Owners				
15 to 24 years	66	0.9%		
25 to 34 years	487	6.6%		
35 to 44 years	1,160	15.6%		
45 to 54 years	2,127	28.6%		
55 to 64 years	1,737	23.4%		
65 to 74 years	1,062	14.3%		
75 years or over	789	10.6%		

Population & Household Summary		
Total Population	21,785	
Population Growth 2009-2014	6.7%	
Population Growth 2014-2019	13.2%	
Total Households	7,428	
Household Growth 2009-2014	9.9%	
Household Growth 2014-2019	18.3%	
% of Households with Children	51.6%	
% of Households - Married w/ Kids	43.8%	
% of Households - Single Parent	7.8%	
0/ of Households by Household Cine		







**Educational Attainment** 

3.044

4,938

1,320

16.7%

27.1%

7.3%

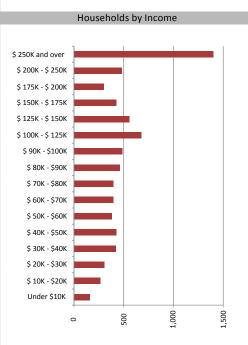
No cert. or diploma

High school or equiv

Apprenticeship or trade cert.

Median Household Income	\$183,472
Average Household Income	\$100,784

**Household Income** 



#### Visible Minorities & Language **Population by Visible Minority** Chinese 0.9% South Asian 0.9% Black 0.4% Filipino 0.4% Latin American 0.7% Southeast Asian 0.3% Arab 0.2% West Asian 0.3% Korean 0.3% Japanese 0.2% Visible minority, n.i.e. 0.3% Multiple visible minorities 0.1% Population by Mother Tongue **Single Responses** 98.2% English 74.6% French 0.9% | Non-Official languages 22.7%

1.7%

Multiple responses

3,141	
4,972	
tion	
	_
	_
	_
	_
	_
	_
egree	
HO.	
	4,972 tion



# **King Connection**

# **Distribution Map**

