ad&reach

London Community News

Summary Report

October 3, 2014

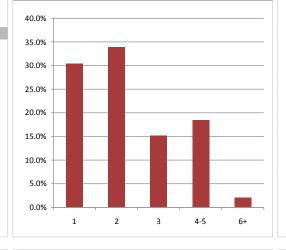
Markot	Information
IVIALKEL	IIIIOIIIIauoii

Average Household Spending / Yr			
Mortgage payments	\$	5,899	
Cell Phone and Internet	\$	1,000	
Home Renovations	\$	3,364	
Retirement & pension fund payments	\$	3,046	
Lotteries	\$	134	
Health Insurance	\$	571	
Household appliances	\$	400	
Furnishings	\$	40	
Computer hardware	\$	344	
Auto/Truck Purchase	\$	3,303	
Auto/Truck Rental or Lease	\$	880	
Air Travel	\$	683	
Age of Home Owners			

Age of Home Owners		
15 to 24 years	8,626	5.1%
25 to 34 years	30,190	18.0%
35 to 44 years	28,182	16.8%
45 to 54 years	33,371	19.9%
55 to 64 years	30,066	17.9%
65 to 74 years	20,256	12.1%
75 years or over	16,967	10.1%

Population & Household Summary			
Total Population	392,285		
Population Growth 2009-2014	4.3%		
Population Growth 2014-2019	3.7%		
Total Households	167,658		
Household Growth 2009-2014	6.9%		
Household Growth 2014-2019	8.5%		
% of Households with Children	38.4%		
% of Households - Married w/ Kids	26.9%		
% of Households - Single Parent	11.5%		

% of Households by Household Size



Population: 25 yrs and under 117,299 29.9% Population: 25-54 yrs 166,555 42.5% Population: Over 55 yrs 108,431 27.6% Median Age 38.6 Age Distribution 85+ 80 to 84 75 to 79 70 to 74 65 to 69 60 to 64 55 to 59 50 to 54 45 to 49 40 to 44 35 to 39 30 to 34 25 to 29 20 to 24 15 to 19 10 to 14 5 to 9 0 to 4 0 10,000 20,000 30,000 40,000

Age Cohorts

Household Income

Median Housel Average House				\$86,692 \$65,139
	Households b	y Income		
\$ 250K and over				
\$ 200K - \$ 250K				
\$ 175K - \$ 200K				
\$ 150K - \$ 175K				
\$ 125K - \$ 150K				
\$ 100K - \$ 125K				
\$ 90K - \$100K				
\$ 80K - \$90K				
\$ 70K - \$80K				
\$ 60K - \$70K				
\$ 50K - \$60K				
\$ 40K - \$50K				
\$ 30K - \$40K				
\$ 20K - \$30K				
\$ 10K - \$20K				
Under \$10K				
C	5,000	10,000 -	15,000 -	20,000

Visible Minorities & Language

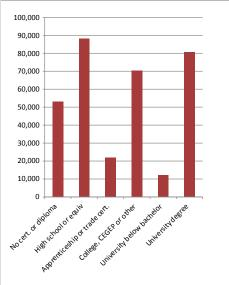
Population by Visible Minority			
Chinese	1.9%		
South Asian	2.0%		
Black	2.3%		
Filipino	0.6%		
Latin American	2.3%		
Southeast Asian	1.0%		
Arab	2.5%		
West Asian	0.7%		
Korean	0.7%		
Japanese	0.1%	1	
Visible minority, n.i.e.	0.2%	1.1	
Multiple visible minorities	0.5%		
Population by Mother Tongue			

•		0		
Single R	esponses	9	98.4%	
Englisł	ı	-	77.6%	
French	I		1.3%	1
Non-Off	icial languages	-	19.6%	
Multiple	e responses		1.6%	τ.

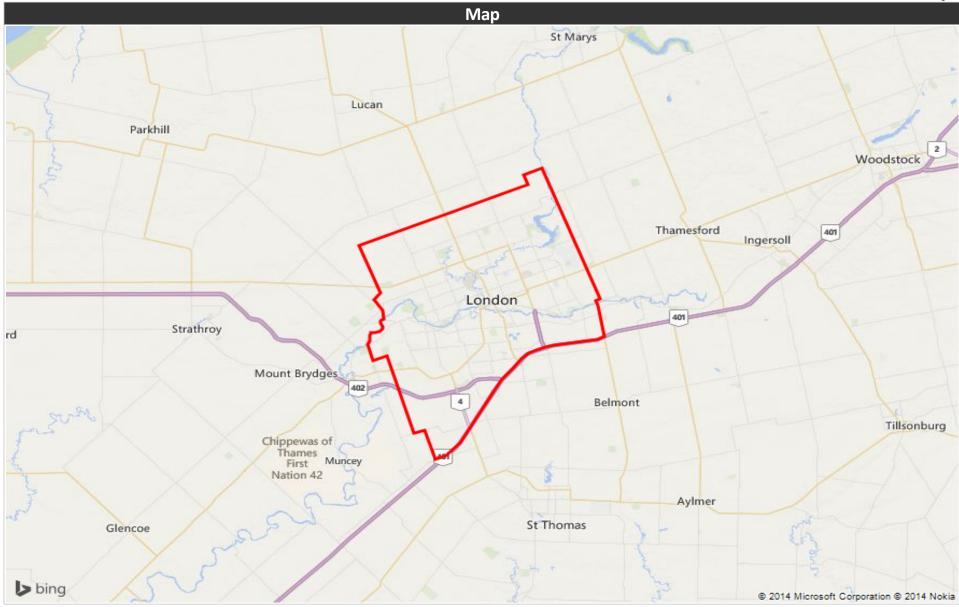
Educational Attainment

No cert. or diploma	52,949	16.2%
High school or equiv	88,222	27.0%
Apprenticeship or trade cert.	21,726	6.7%
College, CEGEP or other	70,303	21.6%
University below bachelor	12,268	3.8%
University degree	80,701	24.7%

% of Population by Education



London Community News



©Copyright 2014 - Tetrad

adøreach

Distribution Map