

Manotick Messenger

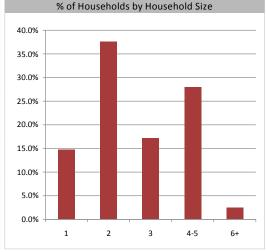
Summary Report

October 3, 2014

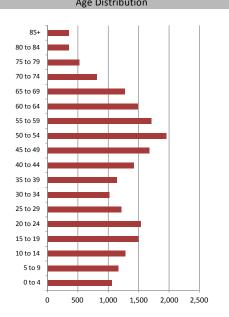
iviarket information				
Average Household Spending	g / Yr			
Mortgage payments	\$	10,012		
Cell Phone and Internet	\$	1,257		
Home Renovations	\$	6,149		
Retirement & pension fund payments	\$	5,082		
Lotteries	\$	183		
Health Insurance	\$	884		
Household appliances	\$	728		
Furnishings	\$	73		
Computer hardware	\$	511		
Auto/Truck Purchase	\$	6,003		
Auto/Truck Rental or Lease	\$	1,310		
Air Travel	\$	1,049		
Ago of Homo Owners				

Age of Home Owners			
15 to 24 years	135	1.7%	
25 to 34 years	756	9.6%	
35 to 44 years	1,297	16.5%	
45 to 54 years	1,989	25.2%	
55 to 64 years	1,804	22.9%	
65 to 74 years	1,254	15.9%	
75 years or over	644	8.2%	

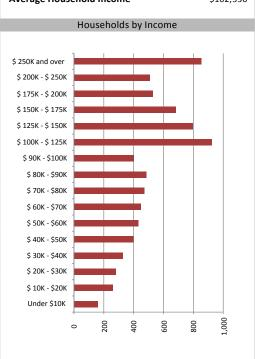
Population & Household Summary			
Total Population	21,251		
Population Growth 2009-2014	9.0%		
Population Growth 2014-2019	10.2%		
Total Households	7,878		
Household Growth 2009-2014	14.4%		
Household Growth 2014-2019	16.6%		
% of Households with Children	45.5%		
% of Households - Married w/ Kids	39.1%		
% of Households - Single Parent	6.4%		







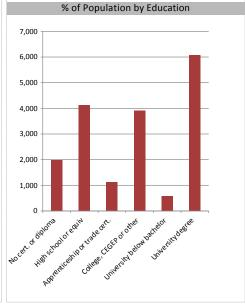
Household Income			
Median Household Income	\$141,545		
Average Household Income	\$102,530		



Visible Minorities & Language **Population by Visible Minority** Chinese 0.9% South Asian 0.7% Black 1.0% Filipino 0.4% Latin American 0.3% Southeast Asian 0.3% Arab 0.5% West Asian 0.1% Korean 0.1% Japanese 0.0% Visible minority, n.i.e. 0.1% Multiple visible minorities 0.1% **Population by Mother Tongue Single Responses** 98.2% English 85.0% French 5.8% Non-Official languages 7.4% Multiple responses 1.1%

No cert. or diploma	1,971	11.1%
High school or equiv	4,125	23.2%
Apprenticeship or trade cert.	1,127	6.3%
College, CEGEP or other	3,903	22.0%
University below bachelor	578	3.3%
University degree	6,061	34.1%

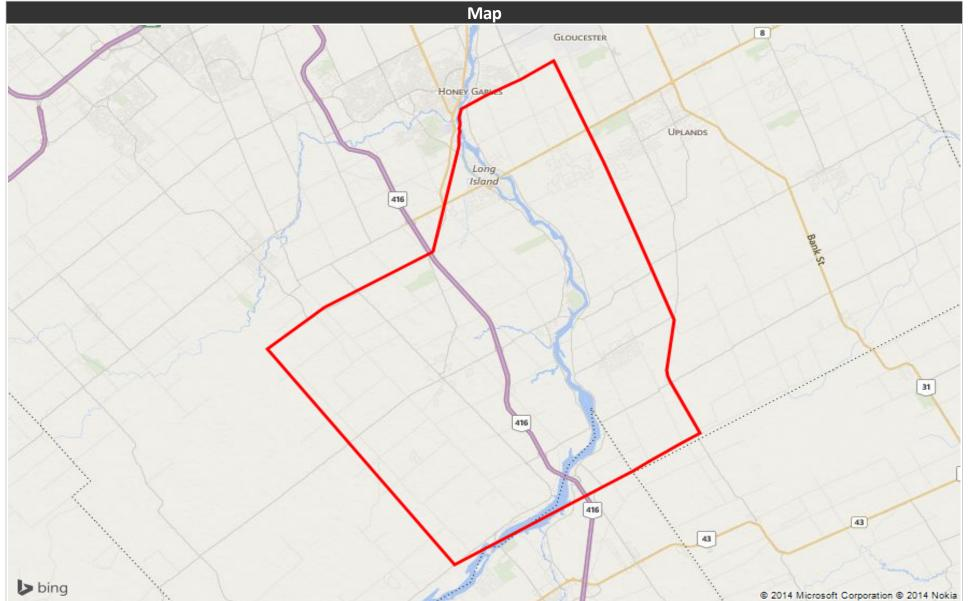
Educational Attainment





Manotick Messenger

Distribution Map



©Copyright 2014 - Tetrad Powered by Sitewise Pro