Mildmay Town & Country Crier



Summary Report

June 12, 2015

	Market Information					
	Average Household Spending					
	Mortgage payments	\$	5,810			
	Cell Phone and Internet	\$	820			
	Home Renovations	\$	1,959			
	Retirement & pension fund payments	\$	3,422			
	Lotteries	\$	140			
	Health Insurance	\$	594			
	Household appliances	\$	545			
	Furnishings	\$	27			
	Computer hardware	\$	270			
	Auto/Truck Purchase	\$	4,282			
	Auto/Truck Rental or Lease	\$	990			
	Air Travel	\$	430			
Age of Home Owners						
	15 to 24 years	21	2.4%			

124

106

178

205

131

91

14.5%

12.4%

20.7%

24.0%

15.3%

10.7%

25 to 34 years

35 to 44 years

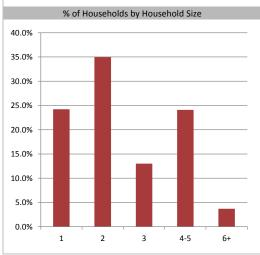
45 to 54 years

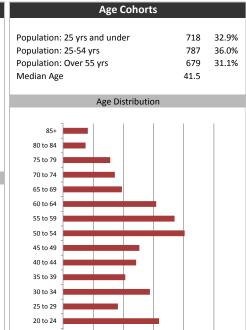
55 to 64 years

65 to 74 years

75 years or over

Population & Household Summary				
Total Population 2,184				
Population Growth 2009-2014	-1.2%			
Population Growth 2014-2019	5.5%			
Total Households	857			
Household Growth 2009-2014	3.3%			
Household Growth 2014-2019	10.7%			
% of Households with Children	42.9%			
% of Households - Married w/ Kids	36.5%			
% of Households - Single Parent	6.4%			
% of Households by Household Size				





100

Educational Attainment

200

608

250

34.0%

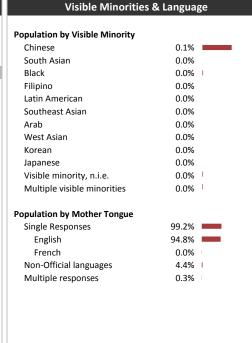
15 to 19

10 to 14 5 to 9

No cert. or diploma

\$ 250K and over \$ 200K - \$ 250K \$ 175K - \$ 200K \$ 150K - \$ 175K \$ 125K - \$ 150K \$ 100K - \$ 125K \$ 90K - \$100K \$ 80K - \$90K \$ 50K - \$60K \$ 50K - \$60K \$ 50K - \$60K \$ 40K - \$50K \$ 30K - \$40K \$ 20K - \$30K	Median House Average House		\$83,642 \$66,147
\$ 200K - \$ 250K \$ 175K - \$ 200K \$ 150K - \$ 175K \$ 125K - \$ 150K \$ 100K - \$ 125K \$ 90K - \$100K \$ 80K - \$90K \$ 70K - \$80K \$ 70K - \$80K \$ 50K - \$60K \$ 40K - \$50K \$ 30K - \$40K \$ 20K - \$30K \$ 10K - \$20K		Households by Income	
000000000000000000000000000000000000000	\$ 200K - \$ 250K \$ 175K - \$ 200K \$ 150K - \$ 175K \$ 125K - \$ 150K \$ 100K - \$ 125K \$ 90K - \$100K \$ 80K - \$90K \$ 70K - \$80K \$ 60K - \$70K \$ 50K - \$60K \$ 40K - \$50K \$ 30K - \$40K \$ 20K - \$30K		

Household Income



High school or equiv	480	26.8%					
Apprenticeship or trade cert.	9.9%						
College, CEGEP or other	351	19.6%					
University below bachelor	39	2.2%					
University degree	136	7.6%					
-							
% of Population by Educ	ation						
700							
600		_					
500							
300							
400		-					
300							
300							
200							
100							
100							
0		L ,					
No cert. or diplomaApprenticeship or University below							
trade cert. b	achelor						

Powered by Sitewise Pro Data Source: 2014 Environics Analytics



Mildmay Town & Country Crier

Distribution Map

