

Orleans News

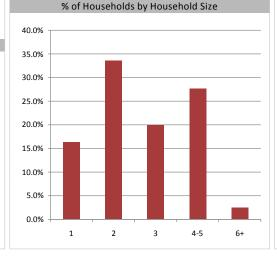
Summary Report

September 25, 2014

iviarket information			
Average Household Spending	g / Yr		
Mortgage payments	\$	10,497	
Cell Phone and Internet	\$	1,315	
Home Renovations	\$	4,892	
Retirement & pension fund payments	\$	4,732	
Lotteries	\$	164	
Health Insurance	\$	818	
Household appliances	\$	655	
Furnishings	\$	52	
Computer hardware	\$	454	
Auto/Truck Purchase	\$	6,190	
Auto/Truck Rental or Lease	\$	1,335	
Air Travel	\$	985	

Age of Home Owners				
15 to 24 years	1,170	2.2%		
25 to 34 years	7,664	14.5%		
35 to 44 years	9,789	18.5%		
45 to 54 years	13,220	25.0%		
55 to 64 years	11,373	21.5%		
65 to 74 years	6,807	12.8%		
75 years or over	2,960	5.6%		

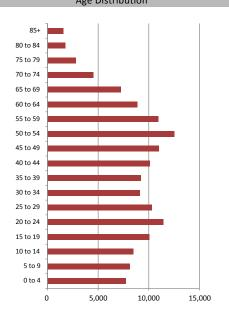
Population & Household Summary			
Total Population	144,573		
Population Growth 2009-2014	5.0%		
Population Growth 2014-2019	2.6%		
Total Households	52,982		
Household Growth 2009-2014	11.6%		
Household Growth 2014-2019	9.4%		
% of Households with Children	50.5%		
% of Households - Married w/ Kids	39.7%		
% of Households - Single Parent	10.9%		



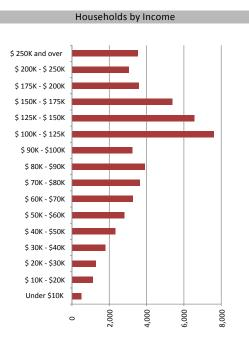
Visible Minorities & Language

2.0%





Household Income				
Median Household Income	\$127,470			
Average Household Income	\$103,354			



Population by Visible Minority Chinese South Asian

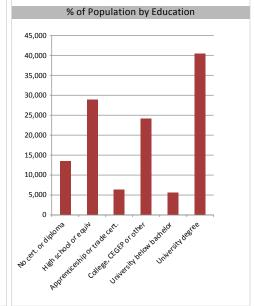
3.0% Black 5.6% Filipino 0.8% Latin American 0.7% Southeast Asian 0.6% Arab 2.3% West Asian 0.6% Korean 0.1% Japanese 0.2% Visible minority, n.i.e. 0.2% Multiple visible minorities 0.5%

Po

opulation by Mother Tongue			
Single Responses	96.9%		
English	52.2%		
French	31.3%		
Non-Official languages	13.4%		
Multiple responses	3.1%	1	

Educational Attainment

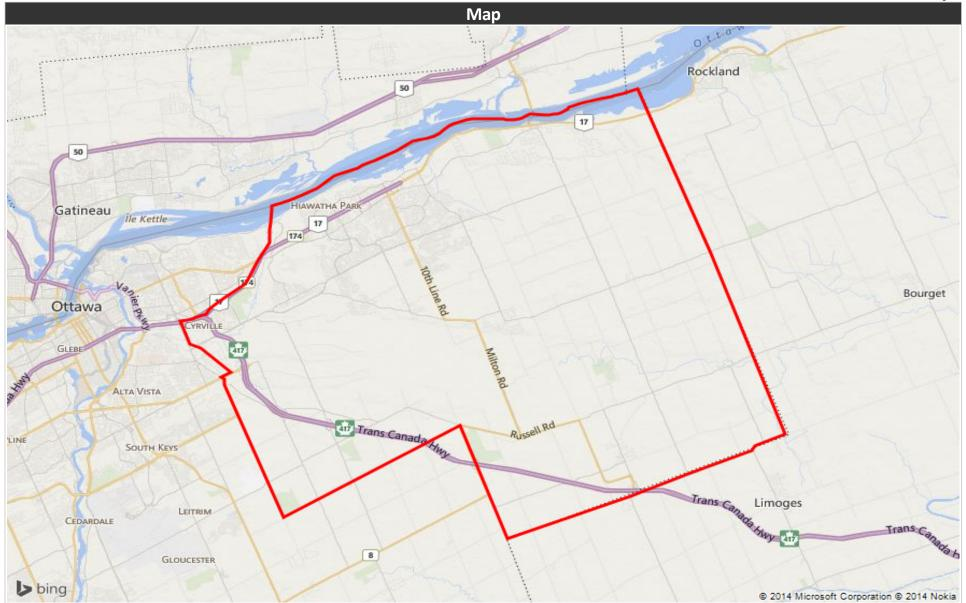
No cert. or diploma 13.434 11.3% High school or equiv 28,909 24.3% Apprenticeship or trade cert. 6,272 5.3% College, CEGEP or other 24,127 20.3% University below bachelor 4.7% 5,635 University degree 40,381 34.0%





Orleans News

Distribution Map



©Copyright 2014 - Tetrad Powered by Sitewise Pro