## Port Perry/Uxbridge Scugog Standard



## **Summary Report**

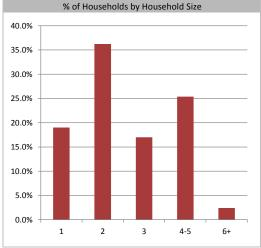
February 27, 2015

Market Information			
Average Household Spending / Yr			
Mortgage payments	\$	9,538	
Cell Phone and Internet	\$	1,029	
Home Renovations	\$	3,741	
Retirement & pension fund payments	\$	4,340	
Lotteries	\$	212	
Health Insurance	\$	661	
Household appliances	\$	628	
Furnishings	\$	50	
Computer hardware	\$	430	
Auto/Truck Purchase	\$	4,654	
Auto/Truck Rental or Lease	\$	1,125	
Air Travel	\$	700	
Ago of Homo Owners			

Age of Home Owners			
15 to 24 years	184	1.3%	
25 to 34 years	1,095	7.9%	
35 to 44 years	1,929	14.0%	
45 to 54 years	3,679	26.7%	
55 to 64 years	2,919	21.2%	
65 to 74 years	2,222	16.1%	
75 years or over	1,767	12.8%	

**Household Income** 

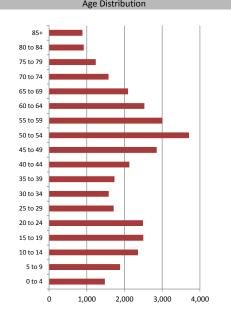
Population & Household Summary		
Total Population	36,687	
Population Growth 2009-2014	2.6%	
Population Growth 2014-2019	3.2%	
Total Households	13,795	
Household Growth 2009-2014	6.7%	
Household Growth 2014-2019	9.0%	
% of Households with Children	45.9%	
% of Households - Married w/ Kids	36.1%	
% of Households - Single Parent	9.8%	



Visible Minorities & Language

0.4%



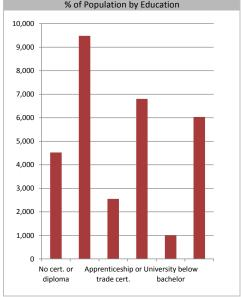


Median Household II Average Household I			\$109,605 \$89,397
Но	useholds by	Income	
\$ 250K and over			
\$ 200K - \$ 250K			
\$ 175K - \$ 200K			
\$ 150K - \$ 175K		ı	
\$ 125K - \$ 150K			
\$ 100K - \$ 125K			
\$ 90K - \$100K			
\$ 80K - \$90K		.	
\$ 70K - \$80K			
\$ 60K - \$70K			
\$ 50K - \$60K			
\$ 40K - \$50K			
\$ 30K - \$40K			
\$ 20K - \$30K			
\$ 10K - \$20K			
Under \$10K			
0	400 +	-,200	2,000
	4 00	1,2	1,6 2,0



South Asian	0.3%	
Black	0.5%	
Filipino	0.2%	
Latin American	0.2%	
Southeast Asian	0.1%	1
Arab	0.0%	I .
West Asian	0.1%	1
Korean	0.3%	
Japanese	0.1%	
Visible minority, n.i.e.	0.2%	
Multiple visible minorities	0.0%	I
Population by Mother Tongue		
Single Responses	99.6%	
English	93.3%	
French	1.0%	
Non-Official languages	5.3%	L
Multiple responses	0.4%	

Educational Attainment			
No cert. or diploma	4,524	14.9%	
High school or equiv	9,482	31.2%	
Apprenticeship or trade cert.	2,552	8.4%	
College, CEGEP or other	6,805	22.4%	
University below bachelor	1,002	3.3%	
University degree	6,036	19.9%	
% of Population by Education			

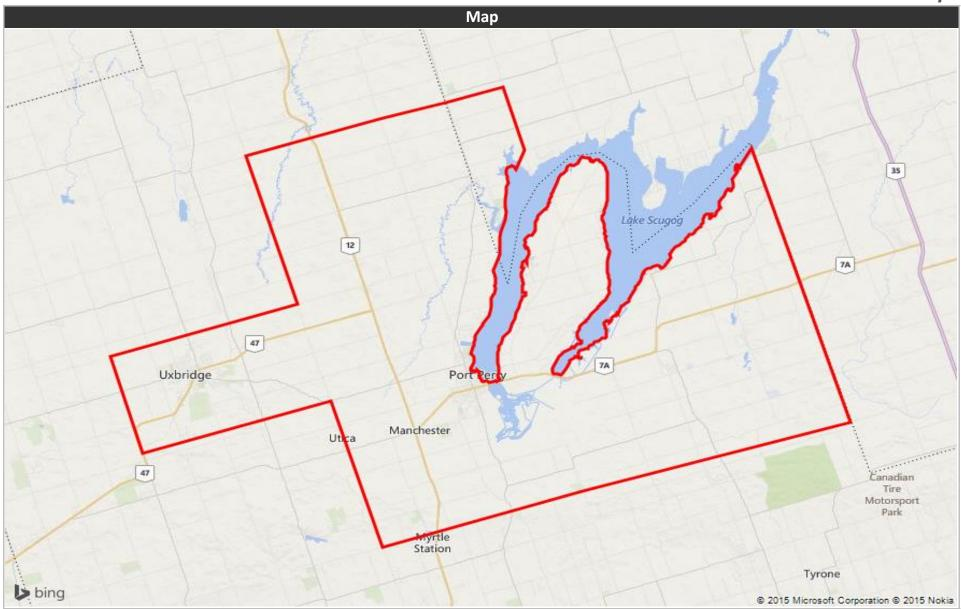


Powered by Sitewise Pro Data Source: 2014 Environics Analytics



## Port Perry/Uxbridge Scugog Standard

## **Distribution Map**



©Copyright 2014 - Tetrad Powered by Sitewise Pro