Northumberland Today.com-M/Tu/W/F

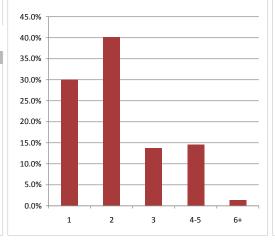
adøreach

Market Information	on	
Average Household Spene	ding / Yr	
Mortgage payments	\$	5,336
Cell Phone, Pager & Services	\$	621
Internet Access Services	\$	401
Home Renovations	\$	417
Retirement & pension fund paymen	its \$	1,441
Lotteries	\$	911
Health Insurance	\$	640
Household appliances	\$	599
Furnishings	\$	1,271
Computer hardware	\$	90
Auto/Truck Purchase	\$	3,024
Auto/Truck Rental or Lease	\$	435
Air Travel	\$	162

Age of Home Owners			
15 to 24 years	231	1.7%	
25 to 34 years	1,341	9.7%	
35 to 44 years	1,644	11.9%	
45 to 54 years	2,237	16.2%	
55 to 64 years	2,875	20.8%	
65 to 74 years	3,012	21.8%	
75 years or over	2,471	17.9%	



% of Households by Household Size



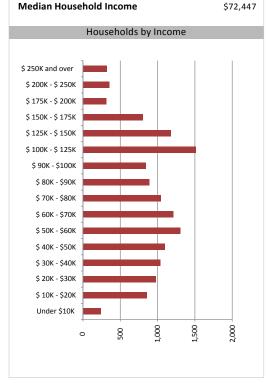
Visible Minorities & Language

Age Cohorts Population: 25 yrs and under 7,170 23.1% Population: 25-54 yrs 10,118 32.7% Population: Over 55 yrs 13,686 44.2% Median Age 51.4 Age Distribution 85+ 80 to 84 75 to 79 70 to 74 65 to 69 60 to 64 55 to 59 50 to 54 45 to 49 40 to 44 35 to 39 30 to 34 25 to 29 20 to 24 15 to 19

Household Income

\$87,908

Average Household Income	
Median Household Income	



0.5%	
0.6%	
0.7%	
0.5%	
0.2%	
0.0%	1
0.1%	
0.2%	
0.5%	
0.2%	
0.2%	
0.0%	I.
	0.6% 0.7% 0.5% 0.2% 0.0% 0.1% 0.2% 0.2% 0.2%

Single Responses	99.5%	
English	93.6%	
French	1.6%	1
Non-Official languages	4.3%	1
Multiple responses	0.5%	1

Educational Attainment (15 Yrs +)

2,000

3,000

1,000

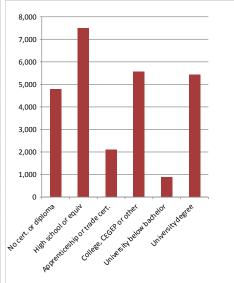
10 to 14 5 to 9

0 to 4

0

No cert. or diploma	4,789	18.2%
High school or equiv	7,489	28.5%
Apprenticeship or trade cert.	2,102	8.0%
College, CEGEP or other	5,558	21.2%
University below bachelor	893	3.4%
University degree	5,438	20.7%

% of Population by Education



Summary Report

January 17, 2017

Northumberland Today.com-M/Tu/W/F

Distribution Map Map Hamilton Township BALTIMORE 10 Dale Rd 74 Dale Rd Burnham St N 74 HAMILT Elgin St 2 Elgin St W RUN 2 King St E Jocelyn St 2 ŝ 28 Toronto Rd 401 2 Cobourg ter St. Port Hope 3 mi bing bing © 2016 Microsoft Corporation © 2016 HERE

adøreach

Northumberland Today.com -TH

adereach

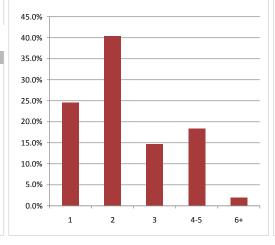
Market Information

Average Household Spending	g / Yr	
Mortgage payments	\$	6,544
Cell Phone, Pager & Services	\$	691
Internet Access Services	\$	420
Home Renovations	\$	460
Retirement & pension fund payments	\$	1,628
Lotteries	\$	938
Health Insurance	\$	681
Household appliances	\$	708
Furnishings	\$	1,364
Computer hardware	\$	88
Auto/Truck Purchase	\$	3,615
Auto/Truck Rental or Lease	\$	437
Air Travel	\$	180

Age of Hor	ne Owners	
15 to 24 years	372	1.5%
25 to 34 years	2,369	9.6%
35 to 44 years	2,951	11.9%
45 to 54 years	4,867	19.7%
55 to 64 years	5,667	22.9%
65 to 74 years	5,051	20.4%
75 years or over	3,487	14.1%

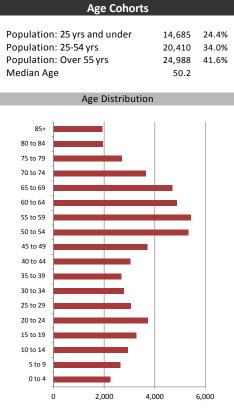
Population & Household Summary Total Population 60,082 Population Growth 2011-2016 3.5% Population Growth 2016-2021 3.2% Total Households 24,763 Household Growth 2011-2016 5.5% Household Growth 2016-2021 4.3% % of Households with Children 35.3% % of Households - Married w/ Kids 25.9% % of Households - Single Parent 9.4%

% of Households by Household Size



Summary Report

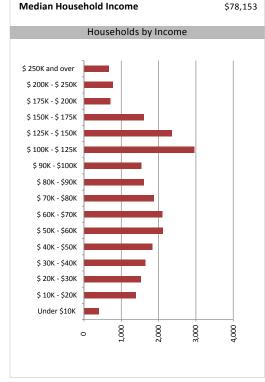
January 17, 2017



Household Income

\$94,246

Average Household Income	
Median Household Income	



Visible Minorities & Language

Population by Visible Minority		
Chinese	0.4%	
South Asian	0.9%	
Black	0.6%	
Filipino	0.3%	
Latin American	0.2%	
Southeast Asian	0.1%	
Arab	0.0%	1.1
West Asian	0.1%	
Korean	0.3%	
Japanese	0.1%	
Visible minority, n.i.e.	0.2%	
Multiple visible minorities	0.1%	•
Population by Mother Tongue		
Single Responses	99.5%	
English	94.0%	
French	1.5%	1
Non-Official languages	4.1%	1.1

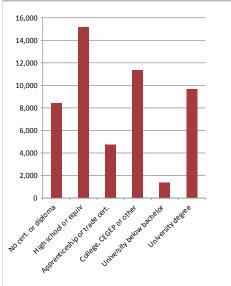
0.5%

Multiple responses

Educational Attainment (15 Yrs +)

No cost or dislows	0 420	10 00/
No cert. or diploma	8,439	16.6%
High school or equiv	15,172	29.9%
Apprenticeship or trade cert.	4,739	9.3%
College, CEGEP or other	11,351	22.4%
University below bachelor	1,382	2.7%
University degree	9,665	19.0%

% of Population by Education



Northumberland Today.com -TH

adøreach

Distribution Map

