Amherstburg River Town Times



Summary Report

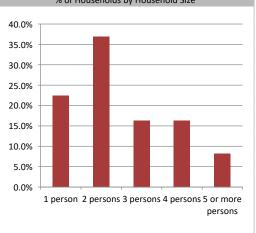
April 12, 2022

Market Information				
Average Household Spending / Yr				
Mortgage payments	\$	5,759		
Cell Phone, Pager & Services	\$	1,396		
Internet Access Services	\$	552		
Home Renovations	\$	1,412		
Retirement & pension fund payments	\$	2,045		
Lotteries	\$	988		
Health Insurance	\$	385		
Household appliances	\$	791		
Furnishings	\$	1,229		
Computer hardware	\$	316		
Auto/Truck Purchase	\$	7,524		
Auto/Truck Rental or Lease	\$	146		
Air Travel	\$	323		

Age of Home Owners				
15 to 24 years	130	1.3%		
25 to 34 years	1,064	10.5%		
35 to 44 years	1,560	15.4%		
45 to 54 years	1,945	19.2%		
55 to 64 years	2,298	22.7%		
65 to 74 years	1,907	18.8%		
75 years or over	1,233	12.2%		

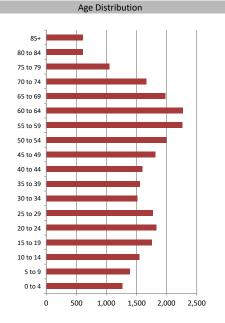
Household Income

Population & Household Summary			
Total Population	28,497		
Population Growth 2016-2021	13.3%		
Population Growth 2021-2026	2.5%		
Total Households	10,138		
Household Growth 2016-2021	5.3%		
Household Growth 2021-2026	2.0%		
% of Households with Children	43.8%		
% of Households - Married w/ Kids	33.5%		
% of Households - Single Parent	10.2%		
% of Households by Household Size			



Visible Minorities & Language

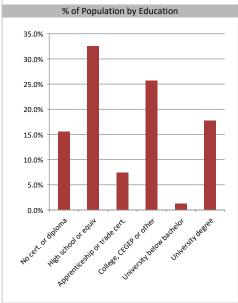




Average Household Income Median Household Income	\$112,976 \$92,475						
Households by Income							
\$ 200K and over							
\$ 150K - \$200K							
\$ 125K - \$ 150K							
\$ 100K - \$ 125K							
\$ 80K - \$100K							
\$ 60K - \$80K							
\$ 40K - \$60K							
\$ 20K - \$40K							
Under \$20K	, 1000 1:500						
\$	7, 7,						

Population by Visible Minority Chinese 0.5% South Asian 0.2% Black 2.3% Filipino 0.3% Latin American 0.2% Southeast Asian 0.1% Arab 0.4% West Asian 0.1% 0.1% Korean 0.0% Japanese Visible minority, n.i.e. 0.1% 0.1% Multiple visible minorities **Population by Mother Tongue** Single Responses 99.1% English 89.4% 3.1% French Non-Official languages 6.7% Multiple responses 0.9% |

Educational Attainment (15 Yrs +)			
No cert. or diploma	3,622	15.5%	
High school or equiv	7,598	32.5%	
Apprenticeship or trade cert.	1,734	7.4%	
College, CEGEP or other	5,992	25.6%	
University below bachelor	282	1.2%	
University degree	4,137	17.7%	



Powered by Sitewise Pro Data Source: Environics Analytics

Amherstburg River Town Times



Distribution Map

