Ayr News

adereach

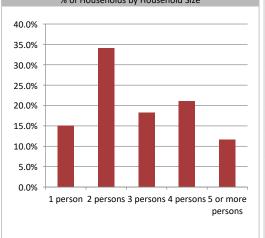
Summary Report

April 12, 2022

iviarket information		
Average Household Spending	g / Yr	
Mortgage payments	\$	8,553
Cell Phone, Pager & Services	\$	1,546
Internet Access Services	\$	609
Home Renovations	\$	1,361
Retirement & pension fund payments	\$	1,890
Lotteries	\$	614
Health Insurance	\$	611
Household appliances	\$	1,014
Furnishings	\$	2,001
Computer hardware	\$	327
Auto/Truck Purchase	\$	9,730
Auto/Truck Rental or Lease	\$	231
Air Travel	\$	319

Age of Home Owners			
15 to 24 years	27	0.8%	
25 to 34 years	407	12.8%	
35 to 44 years	626	19.7%	
45 to 54 years	667	20.9%	
55 to 64 years	670	21.0%	
65 to 74 years	499	15.7%	
75 years or over	287	9.0%	

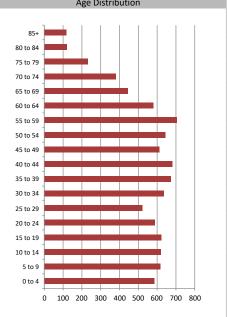
Population & Household Summary	
Total Population	9,386
Population Growth 2016-2021	8.9%
Population Growth 2021-2026	8.4%
Total Households	3,183
Household Growth 2016-2021	5.9%
Household Growth 2021-2026	8.1%
% of Households with Children	51.8%
% of Households - Married w/ Kids	44.2%
% of Households - Single Parent	7.6%
% of Households by Household Size	



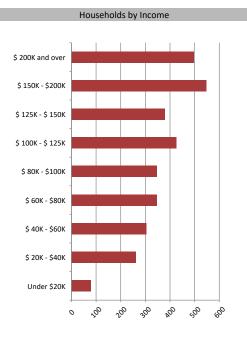
Visible Minorities & Language

Population by Visible Minority





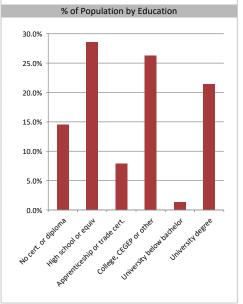
Household Income		
Average Household Income	\$127,506	
Median Household Income	\$115,152	



Chinese	0.1%	1
South Asian	0.6%	
Black	1.0%	
Filipino	0.1%	
Latin American	0.2%	
Southeast Asian	0.1%	1
Arab	0.0%	
West Asian	0.1%	1
Korean	0.1%	1
Japanese	0.1%	
Visible minority, n.i.e.	0.8%	
Multiple visible minorities	0.1%	•
Population by Mother Tongue		
Single Responses	99.3%	
English	93.1%	
French	0.8%	1
Non-Official languages	5.3%	T.
Multiple responses	0.7%	1

	•	
No cert. or diploma	1,090	14.5%
High school or equiv	2,141	28.5%
Apprenticeship or trade cert.	590	7.9%
College, CEGEP or other	1,973	26.3%
University below bachelor	101	1.3%
University degree	1,609	21.4%

Educational Attainment (15 Yrs +)



Powered by Sitewise Pro Data Source: Environics Analytics

Ayr News



Distribution Map

