Creemore Echo



Summary Report

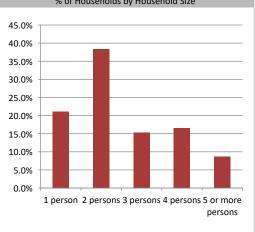
April 12, 2022

Market Information			
Average Household Spending	g / Yr		
Mortgage payments	\$	6,298	
Cell Phone, Pager & Services	\$	1,436	
Internet Access Services	\$	584	
Home Renovations	\$	952	
Retirement & pension fund payments	\$	1,853	
Lotteries	\$	676	
Health Insurance	\$	492	
Household appliances	\$	878	
Furnishings	\$	1,686	
Computer hardware	\$	248	
Auto/Truck Purchase	\$	8,497	
Auto/Truck Rental or Lease	\$	161	
Air Travel	\$	300	

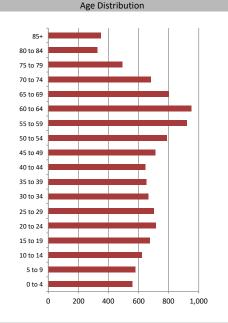
Age of Home Owners			
15 to 24 years	34	0.8%	
25 to 34 years	501	11.7%	
35 to 44 years	627	14.6%	
45 to 54 years	735	17.2%	
55 to 64 years	1,000	23.4%	
65 to 74 years	789	18.4%	
75 years or over	597	13.9%	

Household Income


Population & Household Summary		
Total Population	11,854	
Population Growth 2016-2021	6.7%	
Population Growth 2021-2026	7.8%	
Total Households	4,282	
Household Growth 2016-2021	2.7%	
Household Growth 2021-2026	7.6%	
% of Households with Children	43.5%	
% of Households - Married w/ Kids	32.9%	
% of Households - Single Parent	10.6%	
% of Households by Household Size		





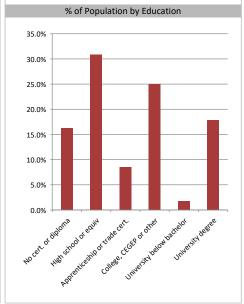


Average Household Income Median Household Income	\$109,896 \$89,686				
Households by Income					
1 1 1					
\$ 200K and over					
\$ 150K - \$200K	.				
\$ 150K - \$200K	'				
\$ 125K - \$ 150K					
\$ 100K - \$ 125K					
-	_				
\$ 80K - \$100K	•				
\$ 60K - \$80K					
\$ 40K - \$60K					
	_				
\$ 20K - \$40K					
Under \$20K					
0 200 600	⁶ 00 ⁶ 00				
ν γν _κ ν	& &				



	•	
No cert. or diploma	1,577	16.2%
High school or equiv	2,998	30.8%
Apprenticeship or trade cert.	826	8.5%
College, CEGEP or other	2,427	25.0%
University below bachelor	167	1.7%
University degree	1,731	17.8%

Educational Attainment (15 Yrs +)



Powered by Sitewise Pro Data Source: Environics Analytics

Creemore Echo



Distribution Map

